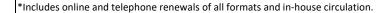
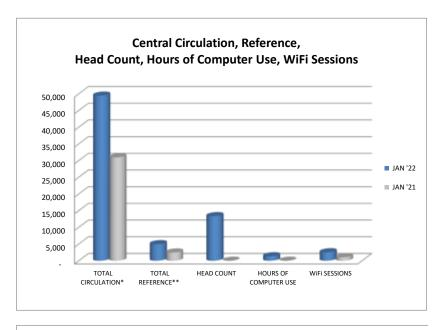
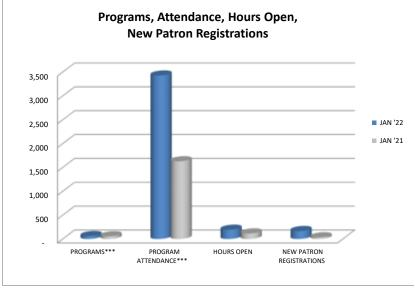
Central Library Statistics JANUARY 2022

	JAN '22	JAN '21	Gain/Loss	Percent			
TOTAL CIRCULATION*	49,442	30,946	18,496	60%			
Curbside Appointments	4	377	(373)	-99%			
		0	(0.0)	0070			
REFERENCE QUESTIONS							
In Person	2,662	5	2,657	53140%			
Telephone	1,053	999	54	5%			
IM/Chat	141	216	(75)				
Letter	849	873	(24)	-3%			
E-mail	248	366	(118)				
TOTAL REFERENCE**	4,953	2,459	2,494	101%			
Notary Services	96	377	(281)	-75%			
			, ,				
PROGRAMS/VISITS							
PROGRAMS***	61	56	5	9%			
PROGRAM ATTENDANCE***	3,427	1,629	1,798	110%			
Tours	1	-	1				
Tour Attendance	4	-	4				
HEAD COUNT	13,349	-	13,349				
HOURS OPEN	194	116	78.0	67%			
DAYS OPEN	24	19	5	26%			
	•		-				
HOURS OF COMPUTER USE	1,330	-	1,330				
WiFi SESSIONS	2,531	1,034	1,497	145%			
NEW PATRON REGISTRATIONS	167	35	132	377%			



^{**}Staff reported 955 non-reference transactions with patrons.





^{***}Includes online programming and attendance

Central Library Statistics MONTH 2020

ONLINE PROGRAMS

	No. of		
Target Audience	Programs	Live Views	Total Views
J	2	0	127
YA	4	84	0
А	27	671	1396
Combination	0	0	0
Totals	33	755	1523

	No. of		
Media Platform	Programs	Live Views	Total Views
Facebook	7	337	617
Zoom	20	418	567
YouTube	6	0	339
Instagram	0	0	0
MS Teams	0	0	0
Crowdpurr	0	0	0
Other	0	0	0
Totals	33	755	1523

