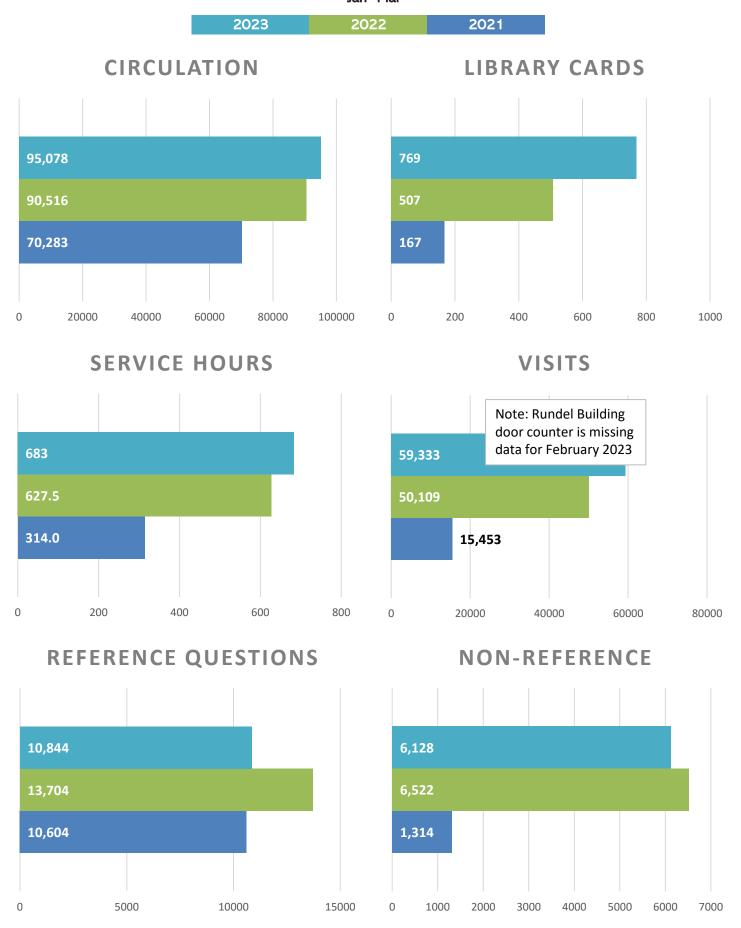
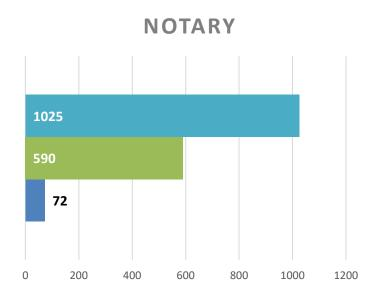
RPL Central Statistics YTD Jan--Mar



RPL Central Statistics YTD Jan--Mar

2022 2021 2020



DEFINITIONS

Circulation: Includes the circulation of all library materials both

over the desk and virtual/e-content.

Library Cards: New patron registrations. Excludes renewals. Service Hours: Hours the library is open to the public. **Visits**: Door count of persons entering the library.

Reference Questions: Questions requiring staff to recommend,

interpret, evaluate, instruct, etc.

Non-reference: Directional questions. E.g., What are the hours?

Where is ?

Notary: Notary Public acts. Each signature counts as one act.

Computer Hours: Hours patrons used the public PCs.

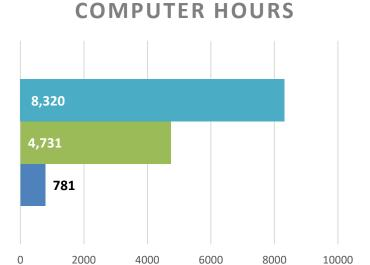
WiFi Uses: Number of log-ins to the public WiFi.

Group Programs: In-person and online programs. Excludes one-

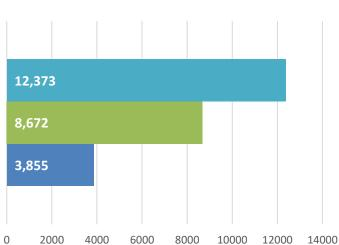
on-one programs and take-n-make.

Program Attendance: Attendance at Group Programs. Excludes

staff and presenters.



WIFI USES



GROUP PROGRAMS

PROGRAM ATTENDANCE

